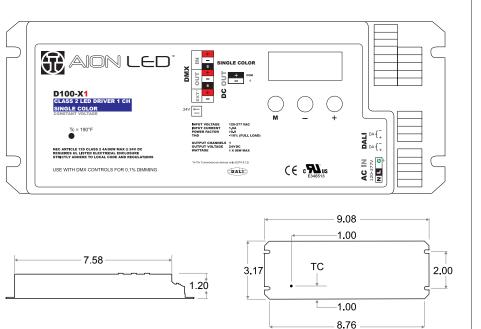


X1

DMX, 1 CHANNEL



CERCE DIMM
1 Channel DMX Driver
Factory Programmed
Factory Wire Harness for Ease of Installation
Integrated Class 2 Supply
LCD interface
Universal 100-277VAC Input
UL, CE, & CSA APPROVED
Default Address 1
Requires UL Listed Enclosure

MODEL	D100-X1	DIMENSIONS (L-W-H)"	9.06 x 3.15 x 1.18"
CASE	DRY & DAMP	PRIMARY BREAKER	AUTO-RESET
WATTAGE	96W @ 24 VDC	DIMMING	0.1%
INPUT VOLTAGE (Hz)	100-277 VAC, 60HZ	CONTROL TYPE	Aion LED AX5-1 Controller, DTM or 3rd Party Interface
INRUSH CURRENT	120 VAC: 35A 240µs 277 VAC: 75A 240µs	3RD PARTY DMX COMPATIBILITY	Lutron, Vantage, Crestron, ETC AMX (ANY DMX)
INPUT CURRENT	120 VAC: 1.05A 277 VAC: 0.45A	THERMAL CLASS	(B) 130 C
POWER FACTOR	>0.94	MAX FEET 3000 SERIES	60 ft.
VOLTAGE LOADED	23.5 VDC	MAX FEET 4000 SERIES	30 ft.
VOLTAGE OPEN	24.2 VDC	MAX FEET 8000 SERIES	15 ft.

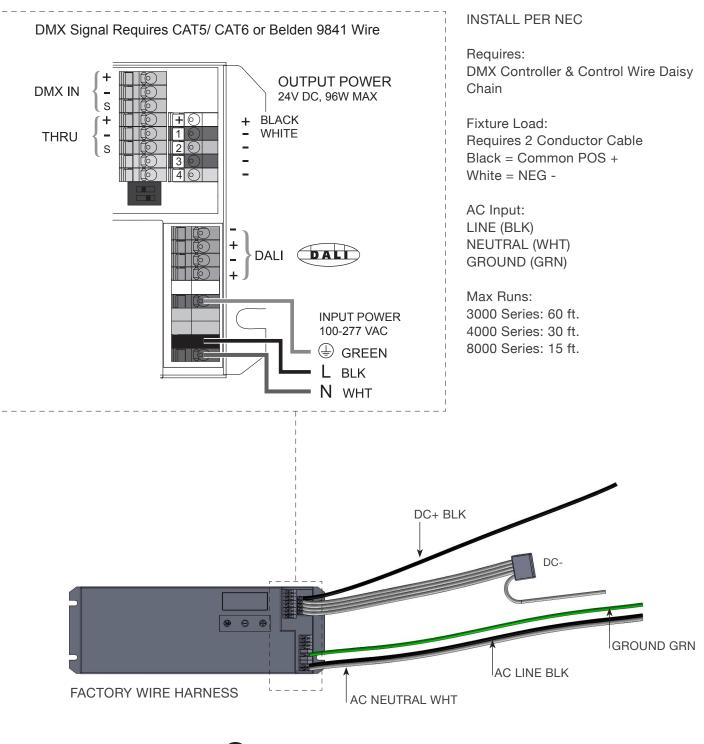
CEFC IROHS CHASIUS CULUSTED

Components of a complete system include: Aion LED A-Track Light Engine, Aion LED A-Track housing with diffuser lens, & Aion LED driver (power supply). Dimmer not included. Approved dimmers, controls, power supplies, cable, & other components only. Contact Aion LED for questions regarding compatibility. Electrician installed. Strictly adhere to NEC & local building code. Limited 5-year warranty against manufacturing defects only, does not cover labor; voided by: inadequate ventilation, field modifications, installation by unqualified personnel, unapproved controls, drivers, cabling, other devices, not following installation guidelines & protocol, general negligence. Installer assumes all liability with regard to property & safety. This product is UL listed. See separate "Aion LED Warranty Terms" & additional instructional materials for more information. Authorized installers only. Systems tested prior to shipping.



Modified: March 14, 2018 © 2018 Aion LED. All Rights Reserved

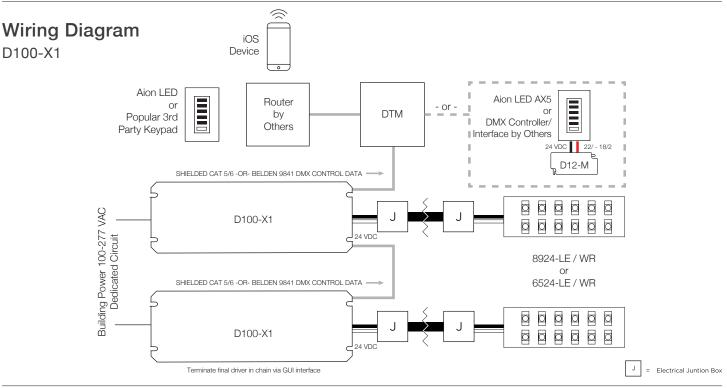




Components of a complete system include: Aion LED A-Track Light Engine, Aion LED A-Track housing with diffuser lens, & Aion LED driver (power supply). Dimmer not included. Approved dimmers, controls, power supplies, cable, & other components only. Contact Aion LED for questions regarding compatibility. Electrician installed. Strictly adhere to NEC & local building code. Limited 5-year warranty against manufacturing defects only, does not cover labor; volded by: inadequate ventilation, field modifications, installation by unqualified personnel, unapproved controls, drivers, cabling, other devices, not following installation guidelines & protocol, general negligence. Installer assumes all liability with regard to property & safety. This product is UL listed. See separate "Aion LED Warranty Terms" & additional instructional materials for more information. Authorized installers only. Systems tested prior to shipping.







Installation Instructions

- 1. Install per NEC and Local code by qualified personnel
- 2. Requires UL Listed enclosure with adequate ventilation
- 3. Strain-relief wiring to enclosure to prevent wires from pulling out
- 4. Wire AC power with 18AWG power wire
- 5. Ensure that jacket goes all the way into connector
- Connect DMX controller to 'DMX in' on first unit with Belden 9841 DMX wire (plus, minus, shield),-orshielded CAT5
- Daisy chain additional units from 'DMX out' to 'DMX' of following unit with Belden 9841 cable -or- shielded CAT5



- 8. Terminate only the final unit in DMX chain via programming interface
- 9. Wire fixture to wire harness with wire nuts [White, DC+ (Black)]
- 10. Drivers are pre-programmed and tested at Aion LED for specific Aion LED fixtures. Each of the four D100-X series models (X1,X2, X3, X4) ship with a separate and unique Aion LED factory wiring harness for plug and play functionality and to eliminate mistakes in the field. Aside from changing the default DMX address (1) via supplied GUI interface, or activating "Termination" on the final unit in a control chain, only certified integrators and qualified personnel should attempt changing other settings. Default programming settings are for reference only.

Components of a complete system include: Aion LED A-Track Light Engine, Aion LED A-Track housing with diffuser lens, & Aion LED driver (power supply). Dimmer not included. Approved dimmers, controls, power supplies, cable, & other components only. Contact Aion LED for questions regarding compatibility. Electrician installed. Strictly adhere to NEC & local building code. Limited 5-year warranty against manufacturing defects only, does not cover labor; voided by: inadequate ventilation, field modifications, installation by unqualified personnel, unapproved controls, drivers, cabling, other devices, not following installation guidelines & protocol, general negligence. Installer assumes all liability with regard to property & safety. This product is UL listd. See senare "Aion LED Warranty Terms" & additional instructional materials for more information. Authorized installers only. Systems tested prior to shipping.





Programming Guide D100-X1

USER MENU	Highlighted Yellow = User Defined
Μ	DMX Address = <mark>1</mark> Default
Μ	Network Resolution = 8 bit
М	Term = <mark>No</mark> terminate final driver in chain
Μ	Network Set = Manual
Μ	Interpolation = White

TO LOCK/ UNLOCK MODE MENU



Hold for 3 seconds, then select (+) or (-) to lock or unlock

TO ACCESS OUTPUT MENU

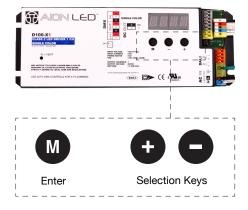
M + 🛨	Hold for 0.5 seconds LED = 1 - 4 L
M	External Input = OFF
M	Dim Curve = Log

TO ACCESS MODE MENU



Hold for 3 seconds SET MODE = DMX

Components of a complete system include: Aion LED A-Track Light Engine, Aion LED A-Track housing with diffuser lens, & Aion LED driver (power supply). Dimmer not included. Approved dimmers, controls, power supplies, cable, & other components only. Contact Aion LED for questions regarding compatibility. Electrician installed. Strictly adhere to NEC & local building code. Limited 5-year warrantly against manufacturing defects only, does not cover labor; volded by: inadequate ventilation, field modifications, installation by unqualified personnel, unapproved controls, drivers, cabling, other devices, not following installation guidelines & protocol, general negligence. Installer assumes all liability with regard to property & safety. This product is UL listed. See separate "Aion LED Warranty Terms" & additional instructional materials for more information. Authorized installers only. Systems tested prior to shipping.



Ensure all wiring is correct and properly terminated

Default DMX address is 1 and can be changed via GUI interface.

Drivers are pre-programmed and tested at Aion LED for specific Aion LED fixtures. Each of the four D100-X series models (X1,X2, X3, X4) ship with a separate and unique Aion LED factory wiring harness for plug and play functionality and to eliminate mistakes in the field.

Aside from changing the default DMX address (1) via supplied GUI interface, or activating "Termination" on the final unit in a control chain, only certified integrators and gualified personnel should attempt changing other settings. Default programming settings are for reference only.

